## BMO Brookfield Global Renewables Infrastructure Fund

### Real Assets are the Foundation

Investing has evolved to be more complex, with more options to investors, and in an environment with lower interest rates, lower fixed income returns, and higher inflation. In 1991, an investor with a portfolio of only Canadian bonds could have earned an annualized return of ~11% over 5 years.¹ Investors have increasingly looked to alternative assets to add diversification, for growth and income generation, and enhance returns.

#### Global Renewables Infrastructure as an Alternative Investment

Alternative investments include non-traditional assets, like real estate and infrastructure. Investors can access these types of investment through mutual funds that invest in public securities to give exposure to alternative investments.

#### **Benefits of Alternative Investments**

- Adds portfolio diversification
- ✓ Inflation protection
- Potential for high returns

#### **Benefits of Mutual Funds**

- Adds daily liquidity and flexibility
- Transparent pricing and valuation
- ✓ Lower investment minimums

The Fund combines the benefits of a mutual fund with the advantages of alternative investments. It invests in listed infrastructure assets, providing flexibility and daily liquidity. It offers a lower cost strategy, as compared to traditional alternative investments, that capitalizes on Brookfield's longstanding infrastructure expertise.

# The Brookfield Advantage in Renewable Generation

Brookfield Asset Management has investments of \$58 billion in power assets and 120 years of experience in power generation, including listed renewable energy and infrastructure investing. Brookfield Public Securities Group (PSG) take a unique approach to the investment universe and focus on infrastructure-like companies. These are companies that develop, own, and operate renewable, power and water assets.

### Brookfield

#### \$650B Asset Under Management

Renewable Power & Transition \$58B

Infrastructure \$115B Private Equity \$91B Real Estate \$237B Credit & Insurance Solutions \$149R

Source: Brookfield Public Securities Group LLC, AUM as of September 30, 2021.



**Iñigo Mijangos** Director, Portfolio Manager



**Joseph Idaszak** Vice President, Lead Analyst



#### Inflation Protection with Global Listed Infrastructure

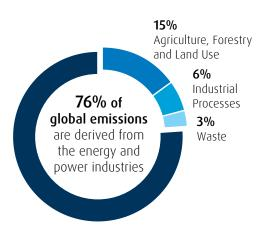
Inflation has become an increasingly important theme, as interest rates are expected to rise. Historically, the infrastructure asset class has generally outperformed fixed income during periods of rising rates due to the sector's ability to pass inflation through to customers and as investors look to add alternatives to fixed income without adding full equity market risk. It will also benefit from demand for renewable energy, with projected investments of ~\$25 trillion in renewable generation capacity and ~\$75 trillion in grid modernization and energy efficiency through 2050.<sup>2</sup>

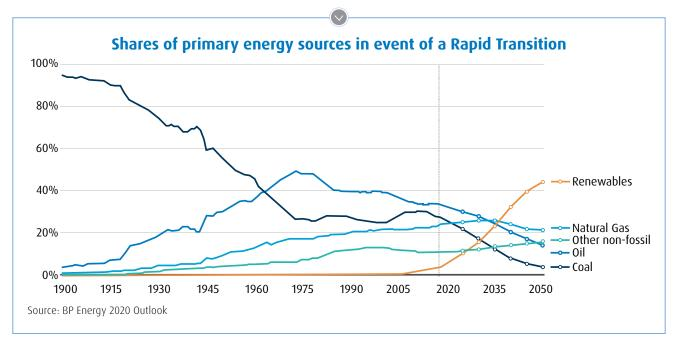


# The Global Transition to Clean Energy is Here

There is a global effort to transition away from fossil fuels and towards clean energy. Governments around the world have introduced climate change plans, carbon tariffs, and policies to reach net-zero emissions by 2050.

These efforts are rapidly changing the global power industry, with renewables presenting an opportunity for investors, as carbon-free and affordable energy source are primed to become the world's dominant technology over the coming decades. In fact, 76% of global emissions are derived from the energy and power industries.<sup>3</sup>







<sup>&</sup>lt;sup>2</sup> Source: Brookfield Public Securities Group LLC, International Renewable Energy Agency. As of December 31, 2021.

<sup>&</sup>lt;sup>3</sup> Source: World Resources Institute. As of December 31, 2021.

### Now is the Time for Renewables Infrastructure

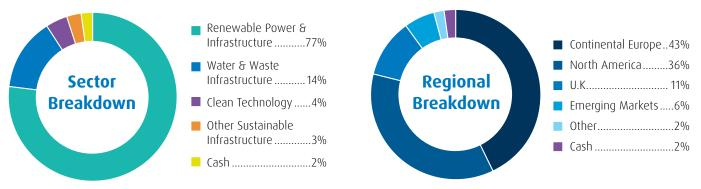
• Opportunity to enhance current income with reliable cashflows from **infrastructure-like companies** that have built in **inflation protection**.



- The sector is at an inflection point as the world transitions to cleaner, cheaper, and more efficient sources of power generation.
- The cost of renewables is at **historical lows**, and wind & solar are now **cheaper than coal**.<sup>4</sup>
- 9 of the 10 largest economies have committed to reach net-zero emissions targets by ~2050, increasing demand for renewables.<sup>4</sup>

#### Fund at a Glance

Invests in	Actively managed equity strategy that invests in companies that are seeking to capitalize on the multi-decade transition to renewable energy, specifically global opportunities in key sectors; renewable power & infrastructure, clean technology, and water sustainability, with an emphasis on infrastructure-like attributes to mitigate risk	
Investment process	Bottom-up, fundamental analysis; benchmark agnostic portfolio construction	
Investment universe	> 150 companies	
Typical holdings	~20-40 positions	
Top 10 weighting	Approx. 40-70% of fund	
Benchmark index	FTSE Global Core Infrastructure 50/50 Index	



Sample allocation of the Fund's Sector and Region Breakdown as of June 30, 2022. For illustrative purposes only and may change due to the Fund's ongoing portfolio transactions.

### Access Brookfield PSG's strategies with BMO Global Asset Management

BMO Brookfield Global Renewables Infrastructure Fund combines the expertise of BMO Global Asset Management as a provider of mutual funds and Brookfield PSG's expertise in investing across real asset sectors.

Brookfield is committed to sustainable investing and is a signatory of the Principles for Responsible Investment (PRI), formally demonstrating their ongoing commitment to responsible investment and ESG best practices. The Fund provides retail investors access to Brookfield's proprietary strategy for the first time in Canada, supporting BMO GAM's mission of providing clients with innovative products and solutions.



### **Fund Codes**

Series	Fund Code	MER*
Advisor Series	BM099114	2.01%
Advisor Series, Hedged	BM026114	2.01%
Series T6	BM034260	2.01%
Series F	BM095114	0.90%
Series F, Hedged	BM024114	0.90%
Series F6	BM036260	0.90%

<sup>\*</sup>Management Expense Ratio (MER) is estimated as Fund is less than one year old.



Any statement that necessarily depends on future events may be a forward-looking statement. Forward-looking statements are not guarantees of performance. They involve risks, uncertainties and assumptions. Although such statements are based on assumptions that are believed to be reasonable, there can be no assurance that actual results will not differ materially from expectations. Investors are cautioned not to rely unduly on any forward-looking statements. In connection with any forward-looking statements, investors should carefully consider the areas of risk described in the most recent simplified prospectus.

This communication is for information purposes. The information contained herein is not, and should not be construed as, investment, tax or legal advice to any party. Particular investments and/or trading strategies should be evaluated relative to the individual's investment objectives and professional advice should be obtained with respect to any circumstance.

Commissions, trailing commissions (if applicable), management fees and expenses all may be associated with mutual fund investments. Please read the fund facts or prospectus of the relevant mutual fund before investing. Mutual funds are not guaranteed, their values change frequently and past performance may not be repeated. Distributions are not guaranteed and are subject to change and/or elimination. For a summary of the risks of an investment in BMO Mutual Funds, please see the specific risks set out in the prospectus.

BMO Mutual Funds are managed by BMO Investments Inc., which is an investment fund manager and a separate legal entity from Bank of Montreal. BMO Global Asset Management is a brand name that comprises BMO Asset Management Inc. and BMO Investments Inc.

<sup>®/™</sup>Registered trade-marks/trade-mark of Bank of Montreal, used under licence.